



### **DISCLAIMER**

This document may contain information of a provisional nature. This information represents either trends or targets at the date of the document's publication and may not be considered as results forecasts or as any other type of performance indicators. This information is by nature subject to risks and uncertainties that are difficult to foresee and are usually beyond the Company's control, which may imply that expected results and developments differ significantly from announced trends and targets. These risks notably include those described in the Company's Registration Document, which is available on its website (www.groupe-seche.com). This information therefore does not reflect the Company's future performance, which may differ considerably, and no guarantee can be given as to the achievement of these forward-looking figures. The Company makes no commitment on the updating of this information. More complete information on the Company can be found on its website (www.groupe-seche.com), under Regulatory Information. This document does not constitute an offer of shares nor a solicitation in view of an offer of shares in any country whatsoever, including the United States. Distribution of this document may be subject to the laws and regulations in force in France or abroad. Persons in possession of this document must be aware of these restrictions and must observe them.





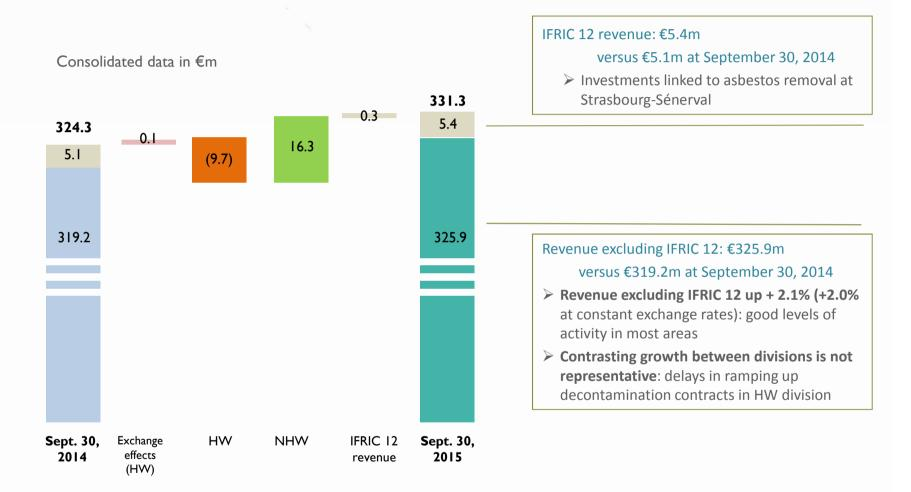
## Highlights of the period

- Revenue excluding IFRIC 12: up 2.1 % to €325.9m versus €319.2m at September 30, 2014
  - ➤ Good level of business in most areas especially in Treatments
  - > Divisions progressed differently from each other:
    - ✓ HW: continuing delays in the ramping up of certain significant decontamination contracts and one-off unavailability of some incinerators due to controlled shutdowns in Q3
    - ✓ NHW: dynamism confirmed for treatment activities
- Slight growth prospects confirmed for 2015
  - HW division: positive orientation expected for most activities; decontamination expected to catch up ramping-up delays
  - NHW division: solidity of treatment activities and dynamic performance in services





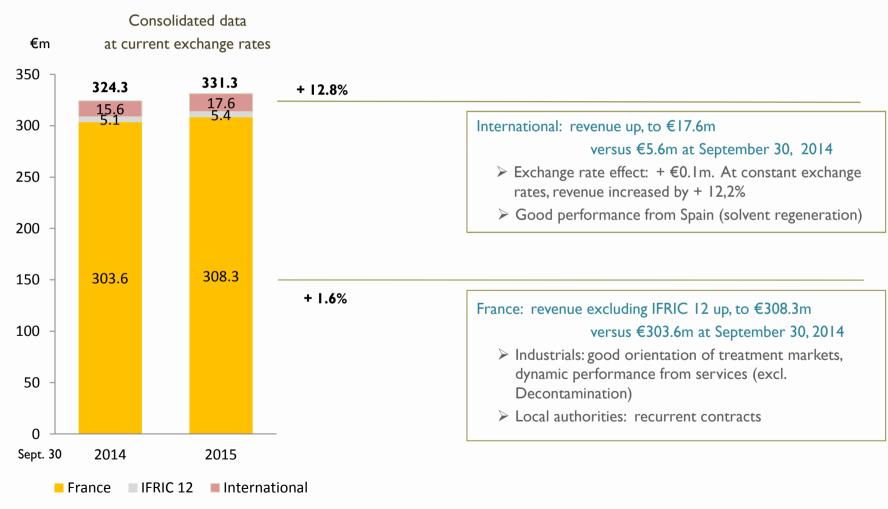
## Published revenue increase: + 2.2% to €331.3m







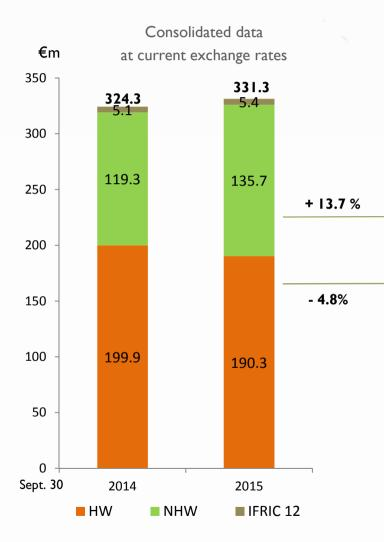
# Markets in France holding up well Sustained growth internationally







## Variance differences between divisions are not significant



## NHW division: revenue excluding IFRIC 12 up, to €135.7m versus €119.3m at September 30, 2014

- ➤ Good contribution from Treatments: landfill stable, incineration well positioned
- Dynamic performance from Services: Decontamination, Global offerings

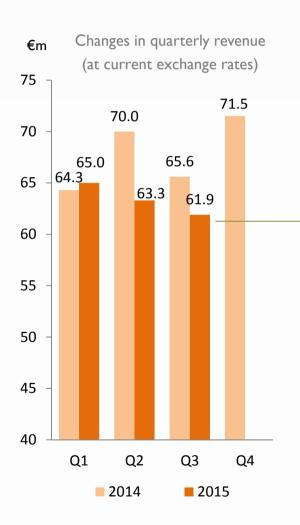
### HW division: revenue €190.3m versus €199.9m at September 30, 2014

- ➤ Good level of activity in Treatments over 9 months
- ➤ Decontamination: ramping-up delays on certain significant contracts





## Hazardous Waste division in Q3 2015: Decontamination contract ramping-up delays



#### Q3 revenue: €61.9m

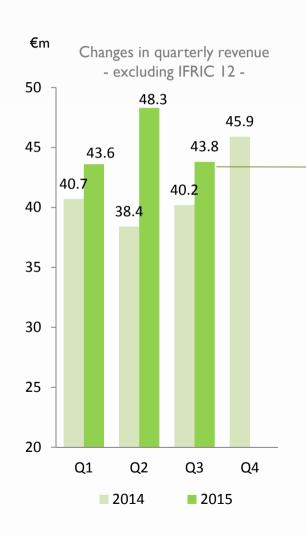
versus €65.6m in Q3 2014 (- 5.6 % at current and constant exchange rates)

- ➤ International revenue up, to €5.2m, (+ 11.0% at current and constant exchange rates)
- France: revenue €56.7m (- 6.9%)
  - ✓ Non-significant decrease related to decontamination: differed invoicing due to ramping-up delays on certain important contracts
  - ✓ Treatment activities: technical incidents in some incinerators





# Non Hazardous Waste division in Q3 2015: Waste treatment activities held up well



#### Q3 revenue excluding IFRIC 12: €43.8m

versus €40.2m in Q3 2014, up by + 8.8%

- > Landfill: markets solid
- ➤ Incineration:
  - Indemnities for lost sales and increased costs: + €0.7m
    Disregarding indemnities, Q3 growth is + 7.1%
  - > Good availability of plant and equipment
- > Services: dynamic performance of decontamination and global offerings

#### IFRIC 12 revenue in Q3: €2.2m

versus €1.8m in Q2 2014

> Investments related to asbestos removal operations at Strasbourg-Sénerval





## Prospects for the year 2015 confirmed

- 6 HW division should hold up well in Q4
  - Favorable trends set to continue in treatment activities (Incineration) and services to industrials (Global offerings)
  - Progressive ramping-up of decontamination activities
- NHW division poised for more measured progress in Q4
  - > Principal activities (treatment and services) still well oriented
  - > Stronger Q4 2014 base including contractual indemnities of €3.4m
- Slight growth in contributive revenue confirmed
  - Contributive revenue = published revenue IFRIC 12 revenue contractual indemnities
  - > Assumptions for 2015:
    - ✓ IFRIC 12 estimated at €8.5m for the year (vs. €8.1 in 2014)
    - ✓ Contractual Indemnities estimated at €11m



